## **Branched Math Placement Test Directions**

## **Test Information:**

You have been selected for our Branched Math Placement Test based on one of the following criteria:

- You do not currently have any ACT or SAT scores on file or
- Your ACT or SAT scores are older than two calendar years

Placement in your first semester courses will be determined by completion of the branched math placement test. The test contains 6 levels. The test starts at the lowest math level and students must demonstrate content proficiency to advance to the next level. Each math level contains 15-32 questions and has a time limit of 90 minutes. Scratch paper/pencil are permitted during the math placement test. Calculators are not permitted during the math placement test.

If you do not advance after any level, you will review your scores with your advisor at your Advising and Class Registration Appointment and discuss your course placement. If you are eligible to advance, your next level will automatically load to your account. You are not required to complete all of the levels in one sitting; however, once a level is started you must complete it in 90 minutes. You should complete your placement test at least one week prior to your Advising and Class Registration Appointment.

If you need testing accommodations, please visit our webpage (<u>Click Here</u>) to request accommodations before you complete your math placement test.

## **How to complete your Math Placement Test:**

1. Review the Math Test sample question guides on our website under "How to Prepare" (Click Here).



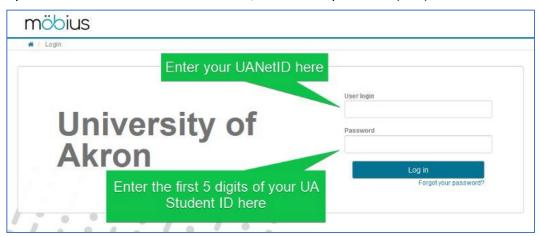
You will only have one attempt to complete your test remotely (from home). Do not begin a math level unless you are prepared and ready to complete it in one sitting.

- 2. Go to <a href="https://uakron.mobius.cloud">https://uakron.mobius.cloud</a> to log in into the Math Placement Test.
- 3. Log in using your UANET ID and Student ID number.

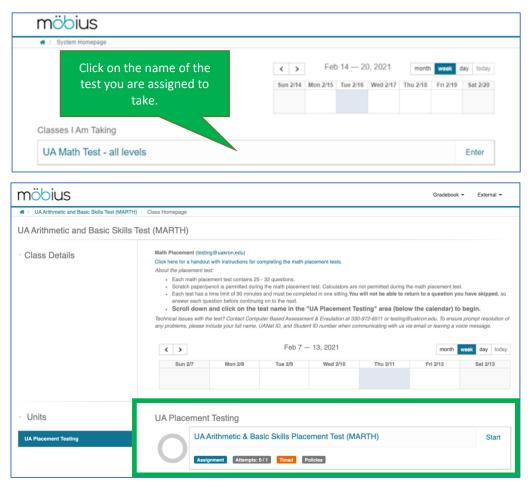


Your username is your UANET ID.
Your password is the first 5 digits of your Student ID number.

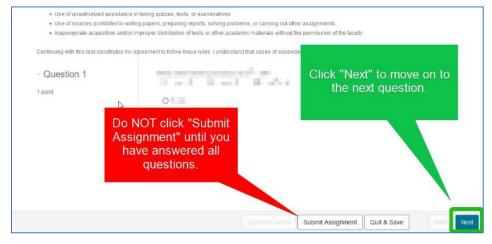
Your UANet ID and Student ID number are located in your confirmation email. If you forgot your UAnet ID or Student ID number, call the Help Desk at (330) 972-6888 for assistance.



- 4. You may be prompted to take a "tour" of the site. Click on "End Tour" to close the tour and proceed to the test.
- 5. Click on the name of the test you are assigned to take, then click "Start." Calculators are not permitted during the math placement test. You may use scratch paper and a pencil.



6. While taking the test <u>DO NOT</u> click "Submit Assignment" until you have completed all of the test questions. To move to the next question, click the "Next" button. You will not be able to return to a question you have skipped, so answer each question before continuing on to the next.



Questions or problems regarding the Math Placement test? Please contact Computer Based Assessment and Evaluation at testing@uakron.edu or 330-972-6511.

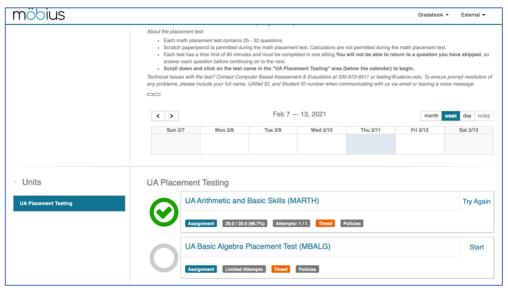
- 7. After you are finished with your test, click "Submit Assignment."
- 8. Your official test score will be displayed.
  - Option 1: Testing complete and review your results with your advisor.



Option 2: Eligible to advance to the next level.



- 9. Click "Quit & Save" in the lower right-hand corner of the screen.
- 10. If you are eligible to advance to the next level, you can choose to start the next math level by clicking the "Start" button. You are not required to complete the levels in one sitting; however, once a level is started you must complete it within 90 minutes.



11. Repeat these steps until your testing is complete and you are instructed to review your scores with your advisor. Please allow one week for your placement scores to be available for your academic advisor.